



Getting started

Contents

- 3. <u>Introduction.</u>
- 4. How to access ProPortal.
- 5. Your ProPortal Dashboard
- 6. <u>Information Menu</u>
- 7. How to reset your password

Introduction

What is ProPortal?

ProPortal is a gateway for our student record system used at Shooters Hill for checking your progress throughout the year enabling access to information such as;

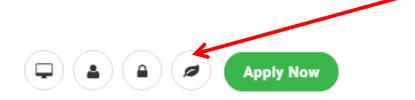
- Personal information
- Timetable
- Attendance and Punctuality
- Grades and Marks
- Teacher comments
- Tutor meetings
- Individual learning plan
- Exam details

How to access ProPortal

1. Please go to the following address:

www.shootershill.ac.uk

2. At the top within the circled navigation panel, select the leaf icon.



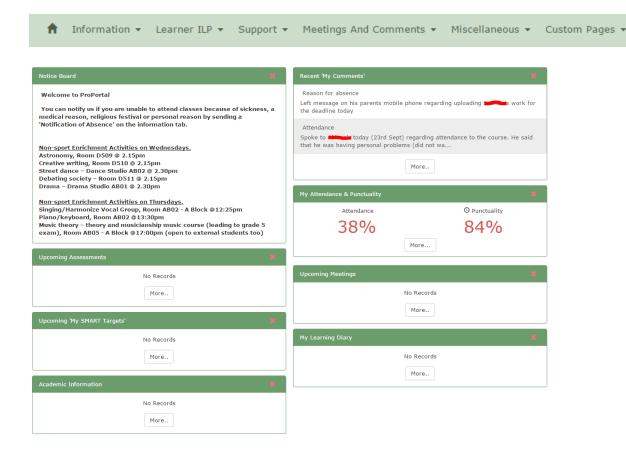
3. On the ProPortal gateway enter your **Student ID Number** as your username and then your password.



Your ProPortal Dashboard

Once you have logged in you will see your ProPortal dashboard.

Your ProPortal dashboard displays widgets containing useful information such as your overall attendance and punctuality, quick links to upcoming meetings and your SMART Targets.



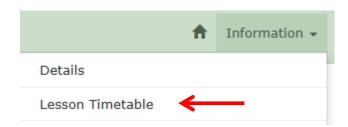
Information Menu

Details



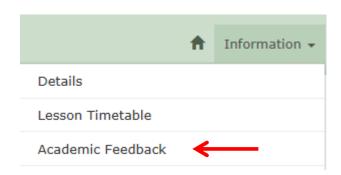
The **Details** submenu shows your personal details that we currently have on file.

Lesson Timetable



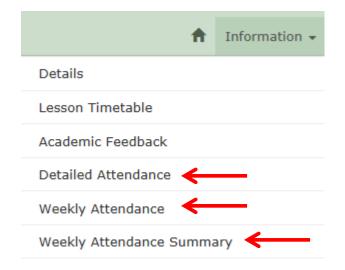
The **Lesson Timetable** submenu shows your current timetable.

Academic Feedback



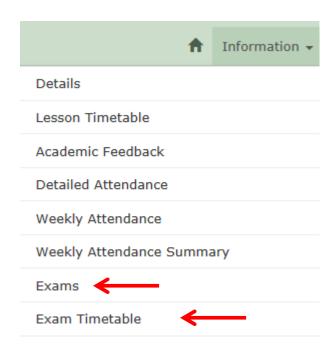
The Academic Feedback submenu shows information about how you're progressing on your course(s).

Detailed Attendance, Weekly Attendance and Weekly Attendance Summary



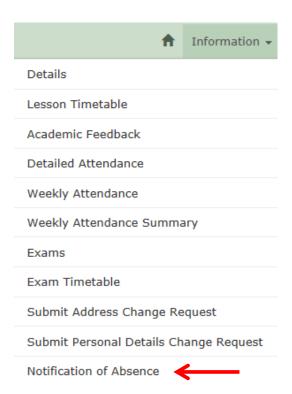
The Detailed Attendance, Weekly Attendance and Weekly Attendance Summary submenus show up to date information about your Attendance.

Exams and Exam Timetable



The Exams and Exam
Timetable submenus show
your exam modules, exam
dates and times you have
been entered to sit.

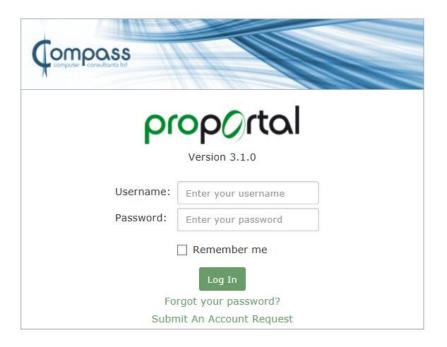
Notification of Absence




The **Notification of Absence** submenu allows you to notify us of your absence.

How to reset your password

1. On the ProPortal login page, click on the link titled "Forgot your password" below the green login button.



2. Enter your username and the email address used to enrol with us.



3. If the details match our system then an email with a password reset link will be sent. Please follow the instructions provided in the email.

If you have any questions or are experiencing any issues with ProPortal then please send an email to the following address;

• Mis@shc.ac.uk